Historical Overview of North Atlantic Right Whale Entanglements and Their Impacts

Knowlton, A.R.¹; Marx, M.K.¹; Hamilton, P.K.¹; Pettis, H.M.¹; Rolland, R.M.¹; Kraus, S.D.¹

¹Anderson Cabot Center for Ocean Life, New England Aquarium, Central Wharf, Boston, MA 02110 USA

aknowlton@neaq.org

Right whale entanglements in fixed fishing gear occur frequently and in recent years, these entanglements have resulted in more severe injuries and complex, high risk gear configurations. These entanglements result in compromised health which is more pronounced in reproductive females and leads to reduced calving. Previous assessments of where entanglements occur have shown that they interact with gear throughout their range and not just in known high use areas. Changes in rope manufacturing in the mid 1990's as well as an expansion of fishing effort and shifting whale distributions may all be factors leading to the increase in these more dangerous entanglements. To fully address the entanglement problem, management must occur throughout their range. Protecting this species from entanglements needs to be a collaborative effort between fishermen, scientists, and managers in both countries to ultimately succeed.

Historical Overview of North Atlantic Right Whale Entanglements and Their Impacts

Amy Knowlton, Marilyn Marx, Philip Hamilton, Heather Pettis, Roz Rolland and Scott Kraus



Talk overview

- How we monitor entanglement interactions it all starts with the Catalog
 - Scar coding
 - Injury severity
 - Gear configuration risk
 - Visual health assessment
 - Where they get entangled and in what type of gear
- How are these data are used to inform research and management? What have we learned? Where are there gaps?
 - Annual scarring rates and severity levels
 - Population health
 - Survival studies
 - Gear types/Locations/Rope strength analyses

Scar coding



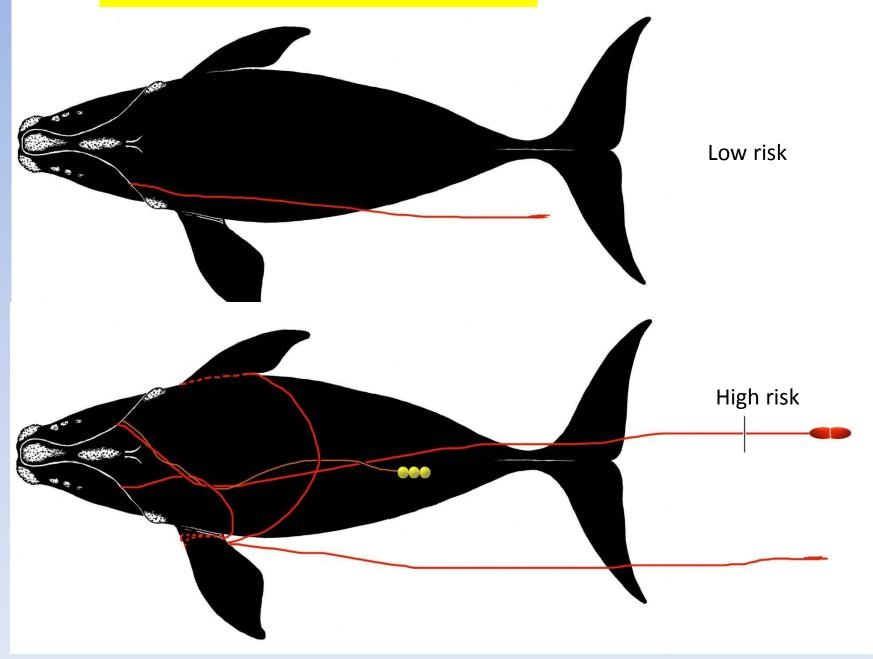
Minor

 Review all photos of each individual to look for evidence of wrapping scars or attached gear

Moderate

 Categorize according to month/year documented and severity of the scars

Entanglement configuration risk



Low risk

RW #1719

High risk

A. 50 87-

"Snowball'

Visual health assessment



Use ordinal scores of:

Body condition
Skin condition
Presence/absence of orange cyamids
Presence/absence of rake marks by blowholes

Unhealthy

(b)

Pettis et al. 2004. Visual health assessment of endangered North Atlantic right whales (*Eubalaena glacialis*) using photographs. Canadian Journal of Zoology. 82: 8-19.

CASE STUDIES

Species	Right wh	lale	what	le ID Eg #2	2301						
Date First Observed Entangled 6 Sept. 5		2004					Case Study ID		PCCS	NMFS	GEAR ID
				1993 Age at entangleme					WR-2001-21	E20-04 J09060	
Sex	Female	Birth Ye	ar 19	r 1993 Age a		iment 11	Gear Sample Collected?		Yes	Gear Type Unknown	
			1928								
Wound	etection? nglement etection?	No Mouth None	Head/ Rostrum High	Flippers High	Body Medium	Flukes Medium	Anch Gear Configuratio	oring Point(s) n Confidence ng Questions	right to flipper on I Mouthline, flipper Moderate The extent of wrap ends cannot be ad was trailing.	essentially cleated eft. opping at left flipper u coounted for and un	from baleen on inknown; bitter clear if any line
entanglement d Reproductive after enta d Wound	nglement etection? d severity n of time c	No Mouth None arrying gea	Rostrum High r Minimum		Medium	Medium	Anch Gear Configuratio Remaini	oring Point(s) n Confidence ng Questions Comments	flipper wraps; line right to flipper on I Mouthline, flipper Moderate The extent of wrap ends cannot be ac was trailing. Extensive weaving documented at ne	essentially cleated eft. pping at left flipper u coounted for and un g of line through bal cropsy.	from baleen on unknown; bitter clear if any line een was
entanglement d Reproductive after enta d Wound	nglement etection? d severity n of time c	No Mouth None	Rostrum High r Minimum	High	Medium	Medium	Anch Gear Configuratio Remaini	oring Point(s) n Confidence ng Questions Comments Polymer Type	flipper wraps; line right to flipper on 1 Mouthline, flipper Moderate Moderate The extent of wrap ends cannot be ac was trailing. Extensive weaving documented at ne PP	essentially cleated eft. opping at left flipper u counted for and un g of line through bal	from baleen on inknown; bitter clear if any line
entanglement d Reproductive after enta d Wound	nglement etection? d severity n of time c	No Mouth None earrying gea	Rostrum High r Minimum	High n 178 days,	Medium	Medium	Anch Gear Configuratio Remaini	oring Point(s) n Confidence ng Questions Comments Polymer Type r Component	flipper wraps; line right to flipper on 1 Mouthline, flipper Moderate The extent of wrap ends cannot be ac was trailing. Extensive weaving documented at he PP	essentially cleated eft. counted for and un g of line through bal cropsy. PP/PET	from baleen on unknown; bitter clear if any line een was PP/PET
entanglement d Reproductive after enta d Wound	etection? nglement etection? d severity n of time c Dis	No Mouth None arrying gea sentangled Status	High High Minimum No Dead 3 I	High n 178 days,	Medium	Medium	Anch Gear Configuratio Remaini	oring Point(s) n Confidence ng Questions Comments Polymer Type	flipper wraps; line right to flipper on I Mouthline, flipper Moderate The extent of wrap ends cannot be ac was trailing. Extensive weaving documented at ne PP 1 3/8(0.394)	essentially cleated eft. pping at left flipper u coounted for and un g of line through bal cropsy.	from baleen on unknown; bitter clear if any line een was

- Created for all right whales entangled in gear
- Include information on life history, gear type (when known), gear component, rope strength, whale and gear images

These can be found at www.bycatch.org

















Methods and findings can be found in these three papers and annual reports to NOAA Fisheries and other funders

- Knowlton, A.R., J. Robbins, S. Landry, H. McKenna, S.D. Kraus, and T. B. Werner. 2016. Effects of fishing gear strength on the severity of large whale entanglements. Conservation Biology 30: 318-328.
- Knowlton, A.R., Hamilton, P.K., Marx, M.K., Pettis, H.M, and Kraus, S.D. 2012. Monitoring North Atlantic right whale *Eubalaena glacialis* entanglement rates: a 30 year retrospective. Marine Ecology Progress Series 466:293-302.
- Pettis, H.M., Rolland, R.M., Hamilton, P.K., Brault, S., Knowlton, A.R., and Kraus, S.D. 2004. Visual health assessment of North Atlantic right whales (*Eubalaena glacialis*) using photographs. Can. J. Zool. 82(1): 8– 19.

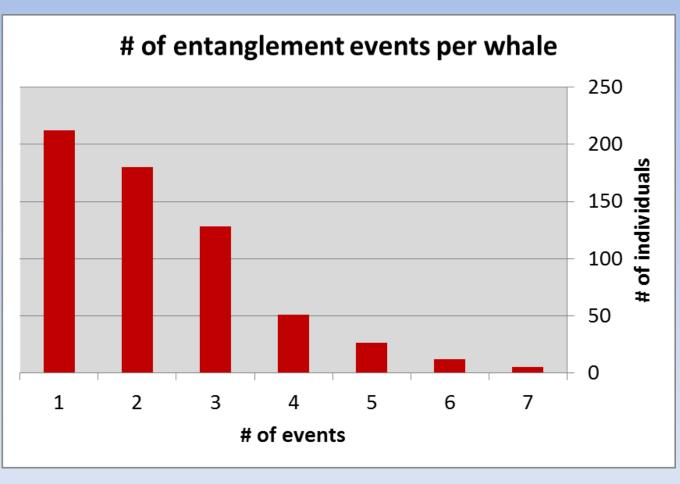
Where they get entangled and in what kind of gear

- Case assessments typically done by NOAA Fisheries or DFO using gear collected by disentanglement teams or from carcasses
- Based on gear markings/interviews with fishermen to trace back to where the gear was set
- Collected gear archive is maintained in one location by NOAA Fisheries for gear collected in U.S.; not certain where DFO gear archive lives

How these data are used to inform research and management

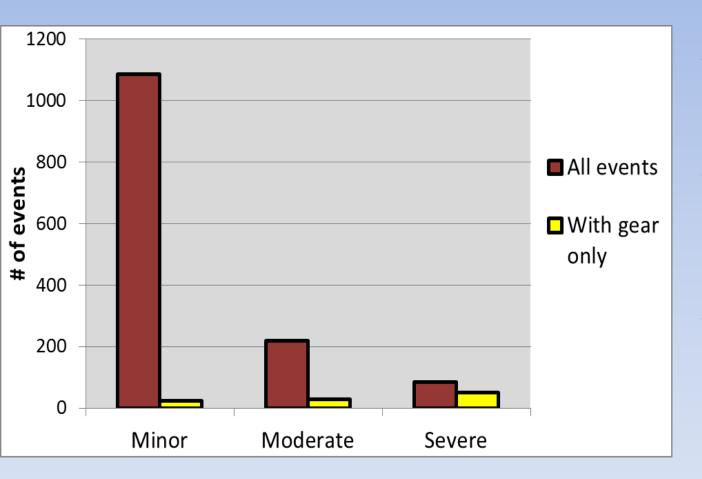
What have we learned? Where are there gaps?

Right whales are entangled frequently



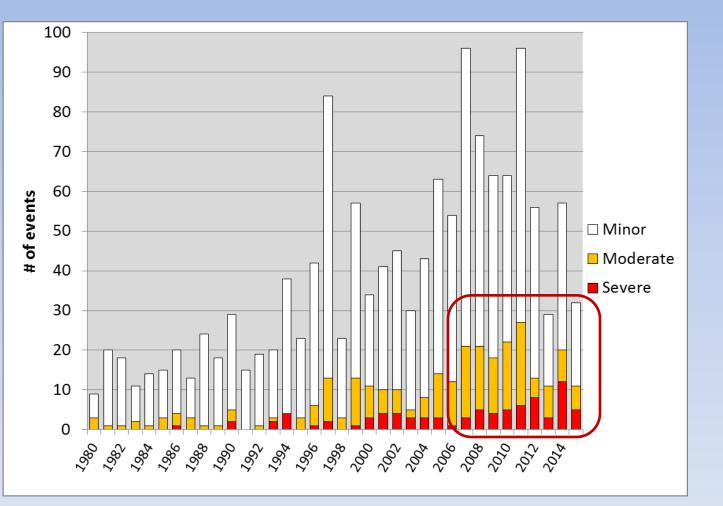
- 1,390 unique entanglement interactions from 1980-2015
- 85% of population with evidence of entanglement involving 614 individuals
- 2/3 of these individuals have been entangled more than once
- 94 individuals have been entangled 4 or more times

Injury severity and presence of gear



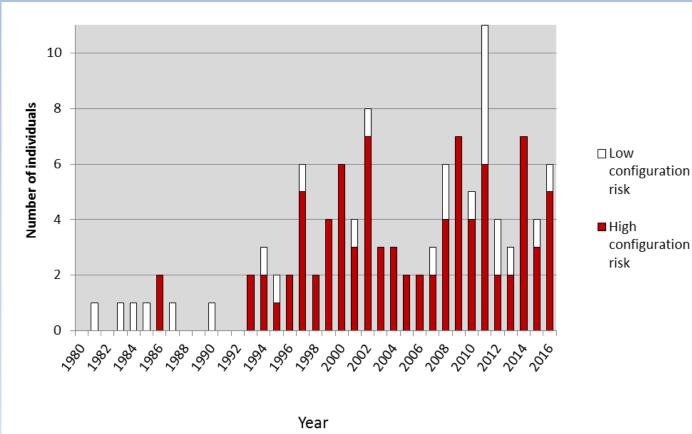
- Majority of entanglements (78%) result in minor injuries
- Most of the whales with severe injuries (n = 85) also have attached gear (n = 51)
- Moderate and severe injuries (n = 305) result in health impacts

Injury Severity by Year



 Moderate and severe injuries have become significantly more prevalent in the past decade

Entanglement configuration risk



113 cases with attached gear

Majority of entanglements are high configuration risk since mid 1990's

Rate of entangled whales has increased significantly over 36 year period when compared to population size

Ways to assess how an entangled or injured whale will fare



Predicting lethal entanglements as a consequence of drag from fishing gear



* Massachusetts Institute of Technology-Woods Hole Oceanographic Institution Joint Program in Oceanography and Applied Ocean Science and Engineering, Cambridge, MA 02139, USA

^b Biology Department, Woods Hole Oceanographic Institution, Woods Hole, MA 02543, USA

^c NOAA Fisheries, Northeast Fisheries Science Center, Woods Hole, MA 02543, USA

^d New England Aquarium, Central Wharf, Boston, MA 02110, USA

- Measured the amount of drag of different rope lengths
- Calculated the energetic impacts on 10 right whale cases
- Determined how long it will take to reach critical duration which can lead to death

CrossMark

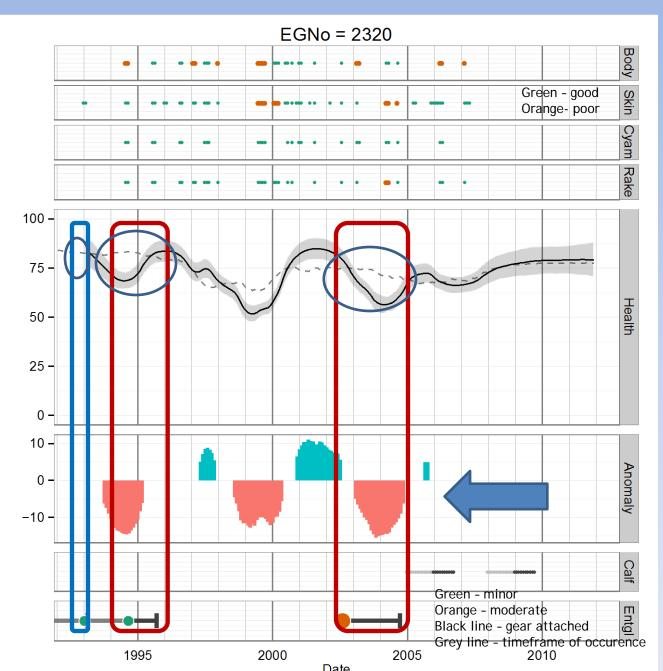
Tool that could be used for assessing new cases

Health of North Atlantic right whales *Eubalaena glacialis* over three decades: from individual health to demographic and population health trends

Rosalind M. Rolland^{1,*}, Robert S. Schick², Heather M. Pettis¹, Amy R. Knowlton¹, Philip K. Hamilton¹, James S. Clark³, Scott D. Kraus¹

¹John H. Prescott Marine Laboratory, New England Aquarium, Boston, MA 02110, USA ²Centre for Research into Ecological and Environmental Modelling, University of St. Andrews, St. Andrews, Fife KY16 9LZ, UK ³Nicholas School of the Environment, Duke University, Durham, NC 27708, USA

- This paper describes a new approach to evaluating health and impacts on reproduction and overall population health
- We are using this approach to evaluate sub-lethal effects of entanglement



Entanglement health windows

<u>With gear (red box):</u> Up to 3 months prior to first sighting with gear to 3 months after last sighting with gear


Scars only (blue box): Up to 3 months prior to first detection with scars

Calculated average health anomaly score of all months in window Health effects of entanglements (Knowlton et al. In progress)

- Health declines as entanglement severity increases
- The health of reproductively active females is disproportionately affected by entanglements
- Plays a major role in reducing calving rates

How entanglement effects survival

Biological Conservation 191 (2015) 421-427



Contents lists available at ScienceDirect

Biological Conservation

journal homepage: www.elsevier.com/locate/bioc

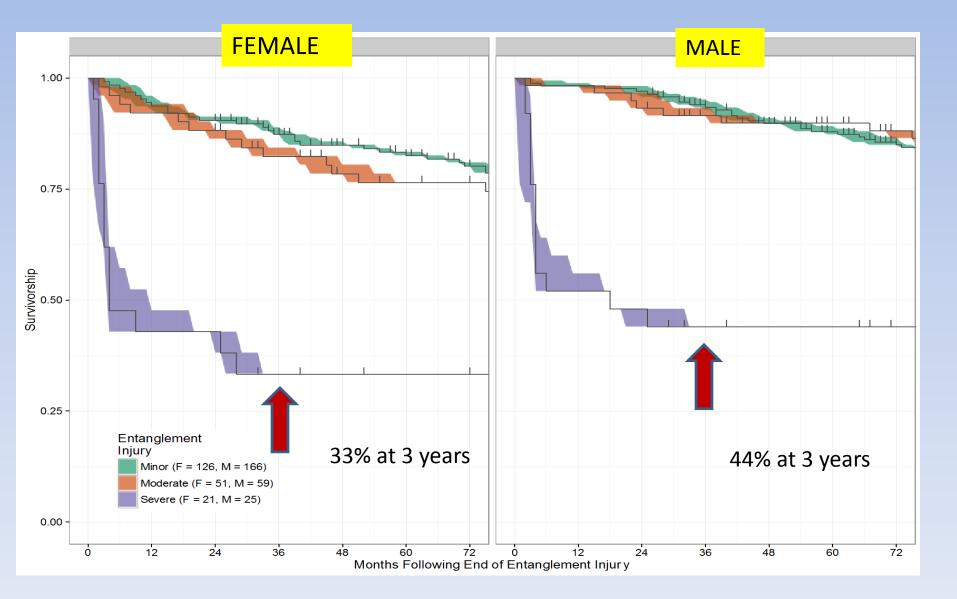
Apparent survival of North Atlantic right whales after entanglement in fishing gear

Jooke Robbins ^{a,*}, Amy R. Knowlton ^b, Scott Landry ^a

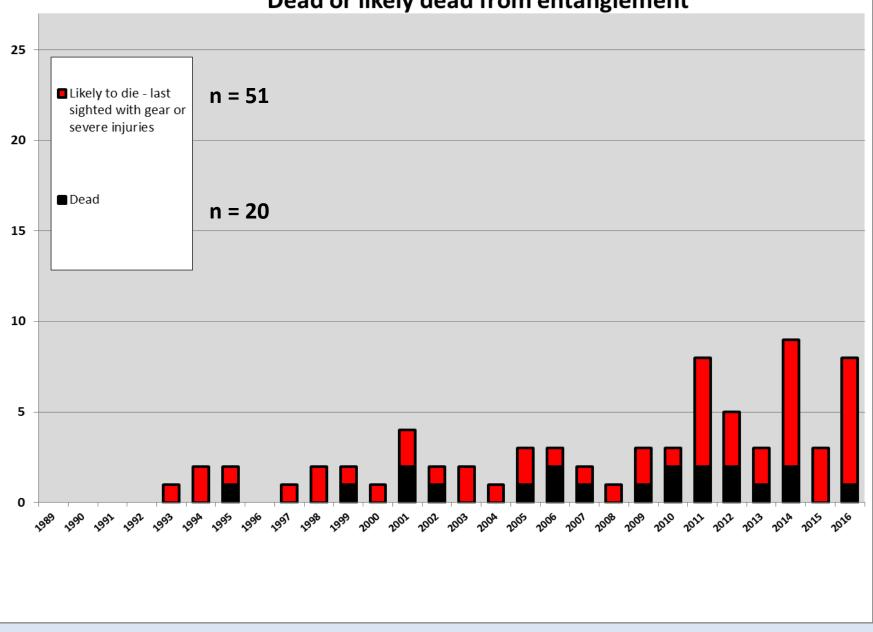
^a Center for Coastal Studies, 5 Holway Avenue, Provincetown, MA 02657, United States ^b New England Aquarium, Central Wharf, Boston, MA 02110, United States

- 50 right whales entangled in gear were evaluated
- Survival dropped to 0.733-0.749 within 1st year of being entangled versus non- affected whale survival of 0.961-0.986
- Health impacts were the most predictive of subsequent survival

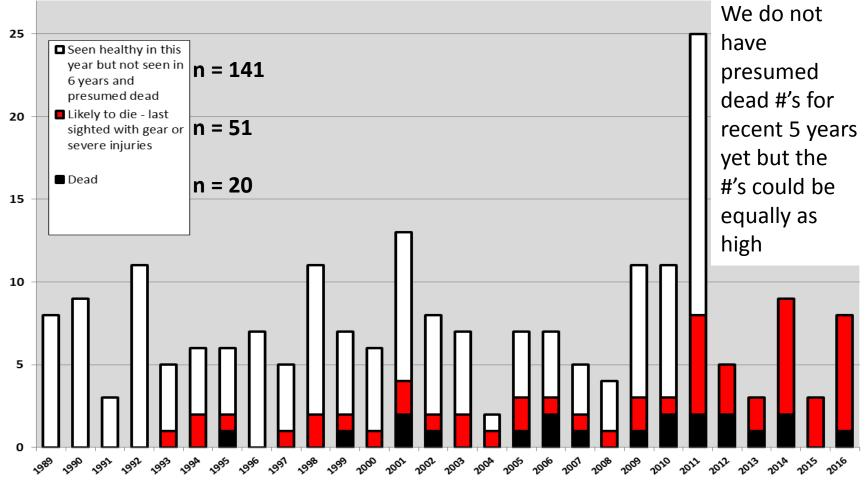
Survival by Gender (Knowlton et al. In progress)



Dead or likely dead from entanglement



Dead or likely dead from entanglement



 May be missing a lot more entanglement cases – assume that some proportion of presumed dead whales died from entanglement MARINE MAMMAL SCIENCE, 21(4):635–645 (October 2005) © 2005 by the Society for Marine Mammalogy

FISHING GEAR INVOLVED IN ENTANGLEMENTS OF RIGHT AND HUMPBACK WHALES

AMANDA JOHNSON¹

Duke University Marine Laboratory, 135 Duke Marine Lab Road, Beaufort, North Carolina 28516, U.S.A. E-mail: amanda.johnson@noaa.gov

Glenn Salvador

National Marine Fisheries Service, Northeast Region, 12 Gosling Drive, Lewes, Delaware 19958, U.S.A.

John Kenney

National Marine Fisheries Service, Northeast Region, Fisheries Engineering Group, P. O. Box 1692, North Kingstown, Rhode Island 02852, U.S.A.

JOOKE ROBBINS

Provincetown Center for Coastal Studies, P. O. Box 1036, Provincetown, Massachusetts 02657, U.S.A.

SCOTT KRAUS

New England Aquarium, Edgerton Research Laboratory, Central Wharf, Boston, Massachusetts 02110, U.S.A.

SCOTT LANDRY

Provincetown Center for Coastal Studies, P. O. Box 1036, Provincetown, Massachusetts 02657, U.S.A.

Phil Clapham

Alaska Fisheries Science Center, National Marine Mammal Laboratory, 7600 Sand Point Way NE, Building 4, Seattle, Washington 98115, U.S.A.

Gear types

- Majority of entanglements with gear involve ropes only that can't be linked to gear type
- Of those that could be identified, majority are pot gear (lobster, other) with a smaller proportion involving gillnet gear
- Crab pot gear is becoming more prevalent
- Study is being updated

Where do entanglements occur?

Everywhere ...

Based on right whale data through 2006

Right whales can carry gear long distances

Red: where RW first sighted with gear Green: where that gear was traced back to Blue: RWs found near where gear was set

Reliability of eyewitness reports of large whale entanglement

Jooke Robbins, John Kenney, Scott Landry, Edward Lyman and David Mattila; 2007 report to the International Whaling Commission

What have we learned from the ropes that entangles large whales

Published in April 2016

Open access

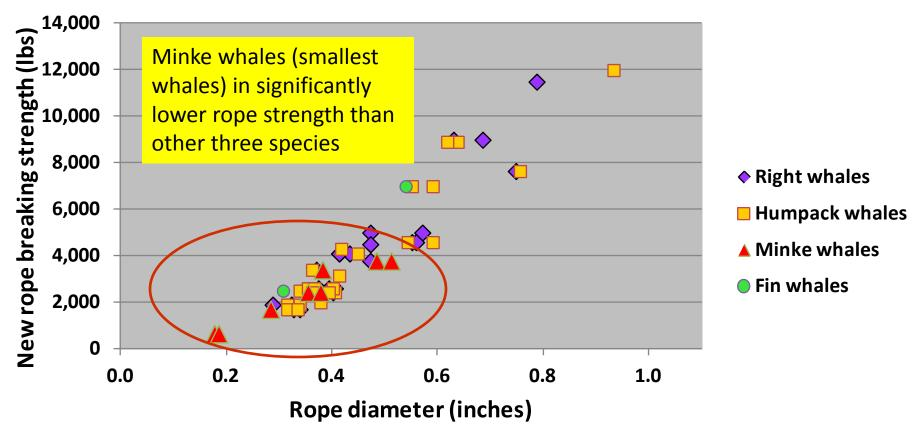
Conservation Biology

Contributed Paper

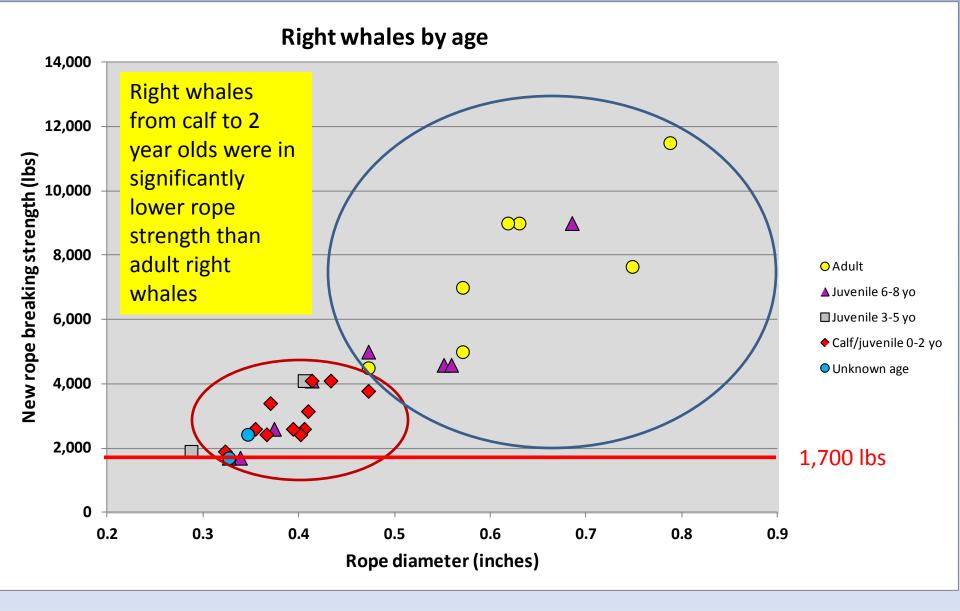
Effects of fishing rope strength on the severity of large whale entanglements

Amy R. Knowlton," ¶ Jooke Robbins,† Scott Landry,† Henry A. McKenna,‡ Scott D. Kraus," and Timothy B. Werner*§ *New England Aquarium, Central Wharf, Boston, MA 02110, U.S.A. †Center for Coastal Studies, 5 Holway Avenue, Provincetown, MA 02657, U.S.A. ‡35 Hubbard Road, Weston, MA 02493, U.S.A. §Department of Biology, Boston University, 5 Cammington Mall, Boston, MA 02215, U.S.A.

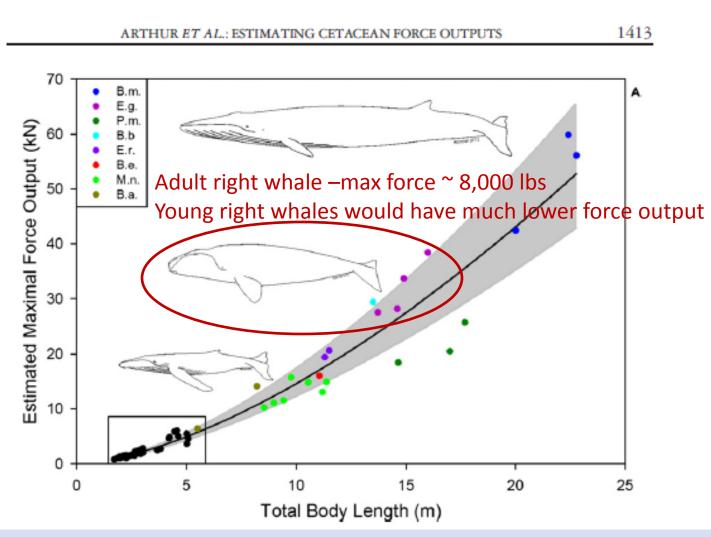
Rope retrieved from all species



- Evaluated rope strength and polymer type in 70 whale cases with retrieved gear (from disentanglements or from carcasses)
- We plotted the new rope strength for the given polymer and diameter according to species.
- The cases involved 30 right whales, 30 humpback whales, 8 minke whales and 2 fin whales



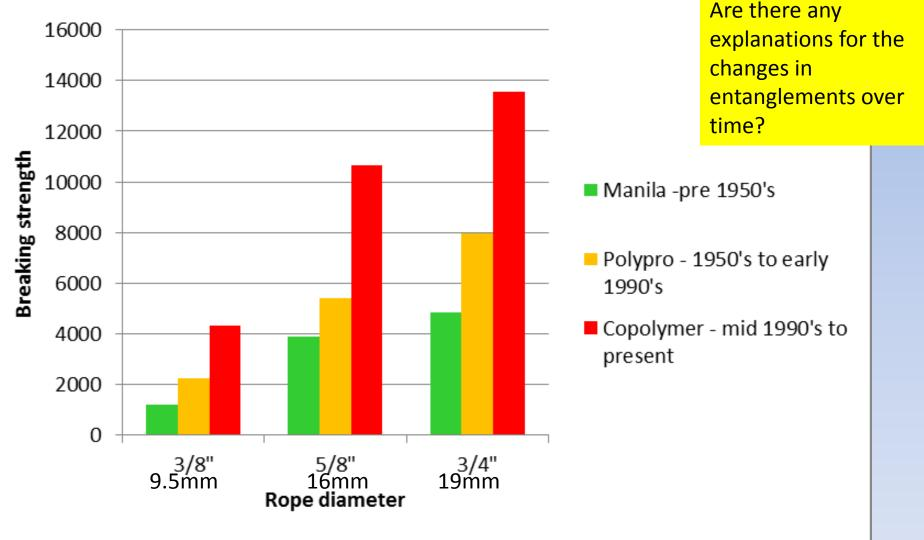
- Severity of injuries was also greater in higher rope strengths
- Concerned that juveniles could be drowning in stronger ropes
- Data indicates that ropes of 1,700 lb strength could reduce lethal entanglements



Our findings meshed with findings of Arthur et al. which show increasing estimated force output based on musculature and total length

Arthur LH, McLellan WA, Piscitelli MA, Rommel SA, Woodward BL, Winn JP, Potter CW, Pabst DA. 2015. Estimating maximal force output of cetaceans using axial locomotor muscle morphology. Marine Mammal Science DOI: 10.1111/mms.12230

Rope manufacturing changes



- Improvements in rope manufacturing may be one important aspect of this problem
- Efforts underway are to understand the strains placed on ropes during fishing operations
- Presentation on that work on Tuesday at 11:15, Room 200 D

The last 5 years – 2012-2016 (and 2017)

- 7 entangled carcasses (plus 2 in 2017)
- 19 live entangled whales (plus 7 in 2017)
- 24 whales with severe injuries and no gear (2017 assessment in progress)

The entanglement issue has been at a crisis level throughout the right whale's range for many years

Summary

- We understand more about right whale entanglements than any other whale population
- Our monitoring approach is able to detect changes in entanglement rates and severity on a near real-time basis
- The entanglement problem has become more pronounced likely as a result of stronger ropes, increased density of fishing effort, expanded range of fishing and shifting distribution of right whales
- The impacts on health and reproduction are greater than we had previously recognized
- To fully address the entanglement problem, management must occur throughout their range
- Protecting this species from entanglements needs to be a collaborative effort between fishermen, scientists, and managers in both countries to ultimately succeed

Acknowledgements

FUNDING SUPPORT

• NOAA Fisheries

• The Volgenau Foundation

The North Atlantic Right Whale Consortium

The Right Whales